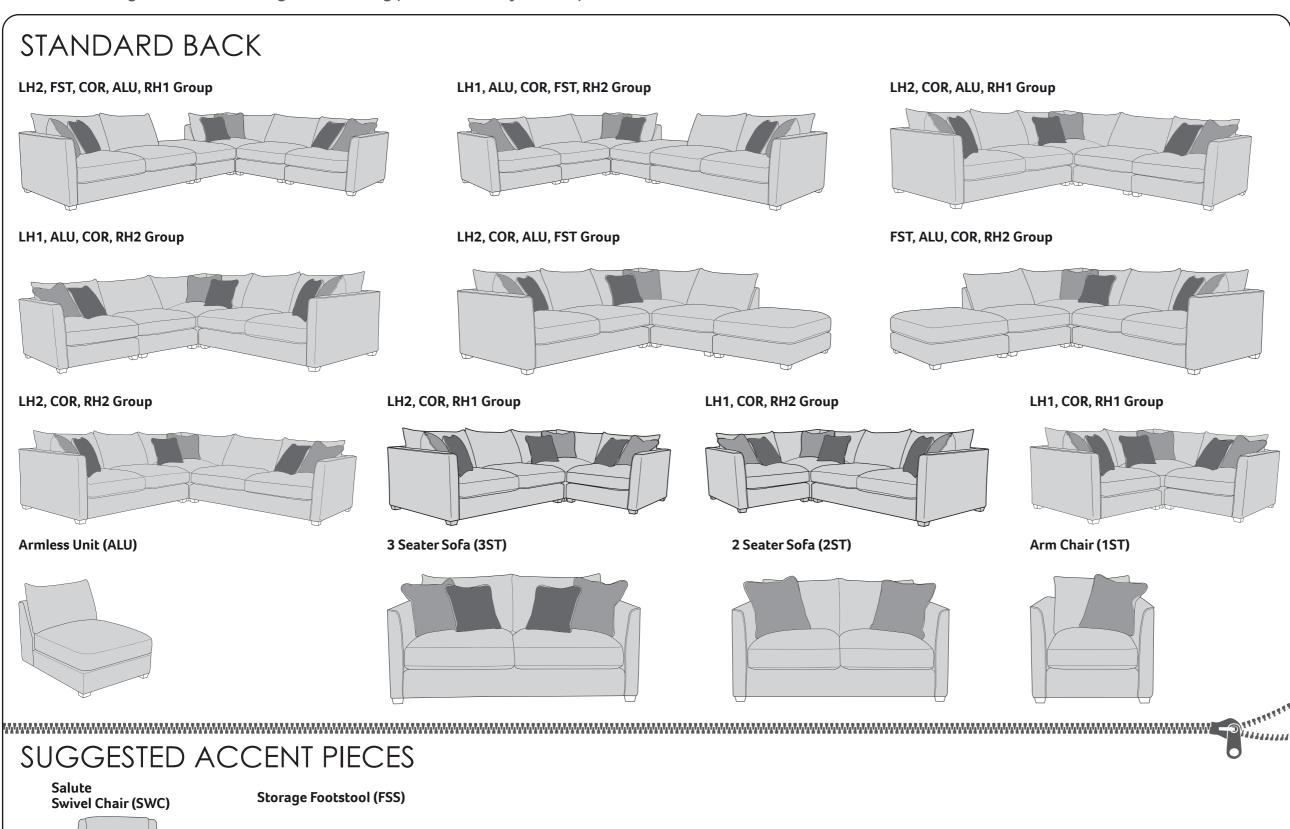


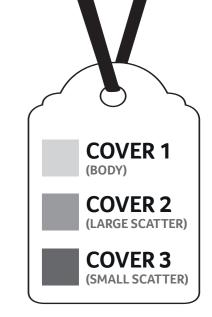
Carter Collection

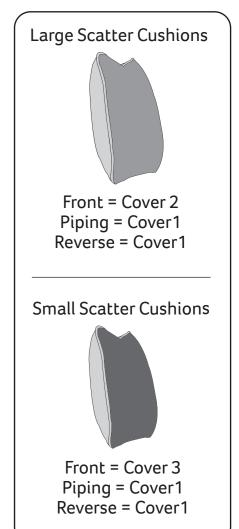


CARTER COVER GUIDE - STANDARD BACK

Please use this guide when ordering the following pieces to clarify cover options.









CARTER DIMENSIONS (CM)

AVAILABLE PIECES	HEIGHT 1	WIDTH 2	DEPTH 3	SEAT HEIGHT 4	SEAT DEPTH (STD) 5	SEAT WIDTH 6	ACCESS DIAGONAL 7	OUTBACK HEIGHT 8	ARM HEIGHT 9	WEIGHT (KG)	SCATTER CUSHION NO.
LH2, FST, COR, ALU, RH1 GROUP or LH1, ALU, COR, FST, RH2 GROUP	86	347	267	47	66	N/A	N/A	67	67	167	3 Large, 3 Small
LH2, COR, ALU, RH1 GROUP or LH1, ALU, COR, RH2 GROUP	86	269	267	47	66	N/A	N/A	67	67	149	3 Large, 3 Small
LH2, COR, ALU, FST GROUP or FST, ALU, COR, RH2 GROUP	86	269	258	47	66	N/A	N/A	67	67	131	2 Large, 2 Small
LH2, COR, RH2 GROUP	86	269	269	47	66	N/A	N/A	67	67	140	3 Large, 3 Small
LH2, COR, RH1 GROUP or LH1, COR, RH2 GROUP	86	269	192	47	66	N/A	N/A	67	67	124	3 Large, 3 Small
LH1, COR, RH1 GROUP	86	192	192	47	66	N/A	N/A	67	67	108	3 Large, 3 Small
LH2/RH2 UNIT	86	164	105	47	66	155	194	67	67	52	1 Large, 1 Small
LH1/RH1 UNIT	86	87	105	47	66	78	136	67	67	36	1 Large, 1 Small
COR: CORNER UNIT	86	105	105	47	66	66	144	67	N/A	36	1 Large, 1 Small
ALU: ARMLESS UNIT	86	75	105	47	66	75	129	67	N/A	25	N/A
LARGE FOOTSTOOL (FST)	47	78	105	N/A	N/A	N/A	128	N/A	N/A	18	N/A
3 SEATER SOFA (3ST)	86	173	105	47	66	153	199	67	67	63	2 Large 2 Small
2 SEATER SOFA (2ST)	86	153	105	47	66	133	182	67	67	56.5	2 Large
ARM CHAIR (1ST)	86	97	105	47	66	77	140	67	67	44	1 Large
ACCENT PIECES											
SALUTE SWIVEL CHAIR (SWC)	100	90	98	58	60	55	121	N/A	N/A	25.5	1
STORAGE FOOTSTOOL (FSS)	45	63	50	N/A	N/A	N/A	75	N/A	N/A	12.5	N/A

Each unit is fully upholstered, with hidden crocodile clips making them suitable for individual use. Fold down arm 90 degrees Insert into bracket

Doming Pad

High Density Base

- * Hardwood & composite board frame.
- * Donelled, screwed, glued & stapled joinery.

Please note: All dimensions are approximate. Allow tolerance of +/- 2.5cm.

* Light and Dark Wood foot options.

- * Reversible fibre filled backs for added comfort.
- * Feather filled scatter cushions included.
- * Optional extra fibre bolster available.

* Elasticated back webbing.

* Serpentine seat springs & silent wire.

* Award winning Foamflex seat interior with 5 year guarantee.

DIMENSION GUIDE Check the diagonal access dimension to ensure furniture will fit in your home. 1 - HEIGHT 5 - SEAT DEPTH (STD & PILLOW) 7 - DIAGONAL ACCESS 3 - DEPTH 2 - WIDTH 8 - OUTBACK HEIGHT 4 - SEAT HEIGHT 6 - SEAT WIDTH 9 - ARM HEIGHT Illustrations used for reference only.

foamflex

Our new, expertly engineered foam seat interior gives you the comfort of fibre with the retention of foam. Our foamflex seat interiors have been granted the FIRA GOLD Award, a mark of quality under-pinning all necessary testing of the product materials, design and production techniques.

To improve the longevity of your hand-made furniture, we recommend rotating cushions (where applicable). For further information on maintaining your furniture, please refer to the Care Guide located under the seat platform.



Our foamflex seat interiors have been granted the FIRA GOLD Award, a mark of quality under-pinning all necessary testing of the product materials, design and production techniques.

Beech (light)


Brown (dark)

FOOT OPTIONS:









144444444